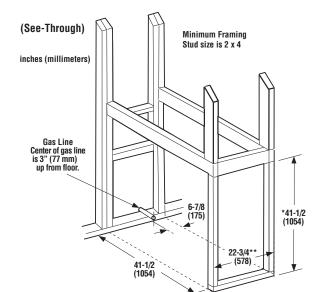
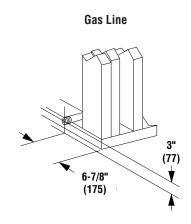
## MARIN<sup>™</sup> 40 ST SERIES

## **B-VENT FIREPLACE**



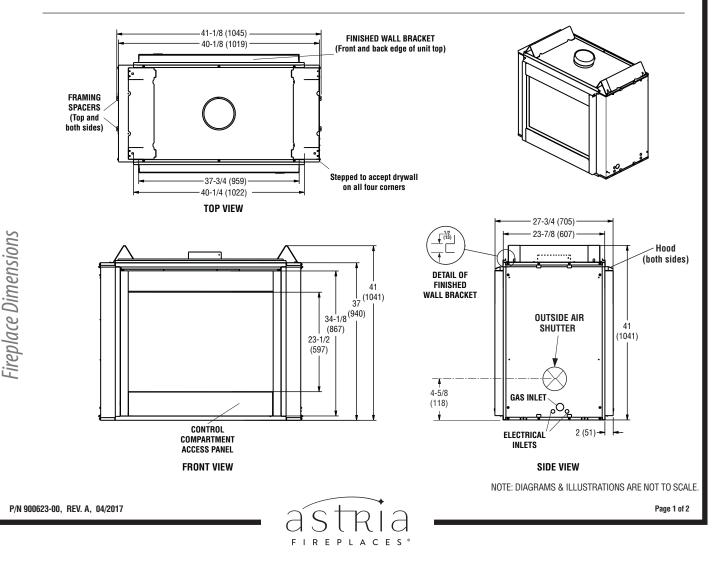


\*This dimension can be reduced to 41" (1042 mm). This results in 0" (0 mm) clearance between framing and unit framing spacers (The 41-1/2" dimension permits easier fireplace installation, if unit is installed after framing is erected).

\*\* Based on 5/8" drywall. Use 23" for 1/2" drywall.

Framing Dimensions

Diagrams, illustrations and photographs are not to scale. Consult installation instructions. Product designs, materials, dimensions, specifications, colors, and prices are subject to change or discontinuance without notice.



## MARIN<sup>™</sup> 40 ST SERIES



