



blinde.

RELAX



C37 Corner (Left or Right) (Canvas)

TIMELESS STYLE, DURABLE MATERIALS, SUPREME COMFORT AND VERSATILITY ARE WHAT DEFINE BLINDE DESIGN'S RELAX MODULAR SOFAS.

THEY CAN BE CONFIGURED TO SUIT TO ANY SPACE AND LIFESTYLE, INDOORS AND OUT. WITH A STYLISH LOW-BACK DESIGN CONSTRUCTED FROM A STRONG AND DURABLE COATED ALUMINIUM FRAME, WITH COMFORTABLE QUICK DRY FOAM SHELLS UPHOLSTERED IN SOFT BUT STURDY, WEATHER-RESISTANT SUNBRELLA® FABRIC, EACH MODULE IS DESIGNED TO STAND THE TEST OF TIME.

THREE DISTINCT MODULES - THE VERSATILE CORNER (WHICH CAN BE USED LEFT OR RIGHT), SINGLE, AND AN OTTOMAN - ENABLE THE CREATION OF ENDLESS CONFIGURATIONS FOR MODERN OUTDOOR AND INDOOR SPACES.

RELAX

Materials Coated aluminium frame, Quick dry foam, Sunbrella® Fabric

Cushions (Sold Separately) 500mm [20"] × 500mm [20"] 650mm [25"] × 650mm [25"]

Sunbrella® Fabric Colours Flanelle, Sooty, Canvas



C37 Corner BLD.1.MS.RLX.C37

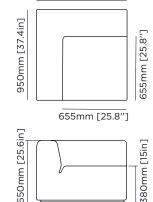
Weight Approx 17kg / 37.5lbs

Dimensions

L 950mm [37.4"] W 950mm [37.4"] H 650mm [25.6"] SH 380mm [15"]

SH 380mm [15"]







RELAX



S37 Single (Canvas)

S37 Single BLD.1.MS.RLX.S37

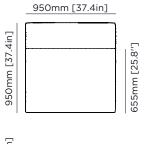
Weight

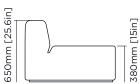
Approx 15kg / 33lbs

Dimensions

L	950mm [37.4"]
W	950mm [37.4"]
Н	650mm [25.6"]

SH 380mm [15"]







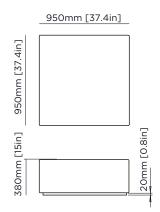
O37 Ottoman (Canvas)

037 Ottoman BLD.1.MS.RLX.O37

Weight Approx 13kg / 28.6lbs

Dimensions

- L 950mm [37.4"] W 950mm [37.4"] H 380mm [15"]



blinde.

RELAX CONFIGURATION PACKAGES

BLINDE RELAX MODULAR SOFAS MEAN YOU HAVE THE FREEDOM TO CREATE A LOUNGE TO SUIT YOUR INDOOR OR OUTDOOR AREA AND LIFESTYLE. CHOOSE ANY NUMBER OF MODULES TO CREATE YOUR OWN LOUNGE OR CHOOSE FROM EIGHT CONFIGURATION PACKAGES THAT OFFER A VARIETY OF LOUNGE DESIGNS, FROM INTIMATE SETTINGS FOR TWO PEOPLE TO LARGE MODULAR CREATIONS FOR ENTERTAINING.

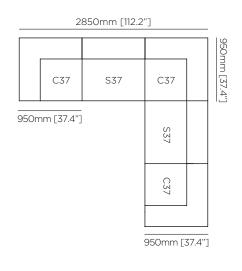
Modular 3 Sofa BLD.MS.RLX.S3



Modular 4 Sofa BLD.MS.RLX.S4

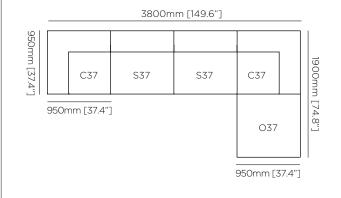


Modular 5 L-Sectional BLD.MS.RLX.LS5



Modular components are available individually, allowing you to customise the configuration of your choice.

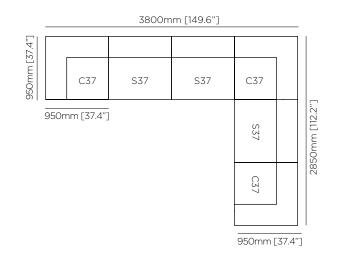
Modular 5 Sofa Chaise BLD.MS.RLX.SC5



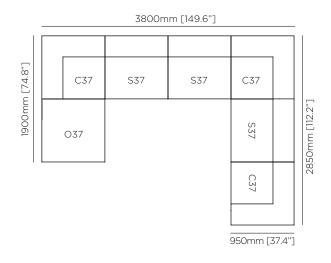


RELAX CONFIGURATION PACKAGES

Modular 6 L-Sectional BLD.MS.RLX.LS6

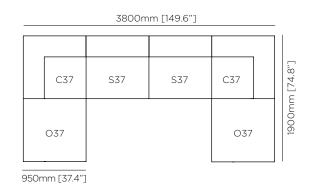


Modular 7 U-Sofa Chaise Sectional BLD.MS.RLX.USC7



Modular components are available individually, allowing you to customise the configuration of your choice.

Modular 6 U-Chaise Sectional BLD.MS.RLX.UC6



Modular 8 U-Sofa Sectional BLD.MS.RLX.US8

