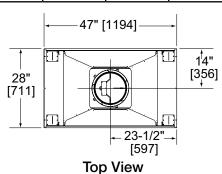
Specifications DSR42

MAJESTIC

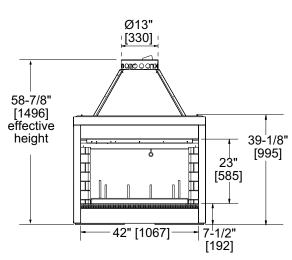
Please consult the manufacturer's installation manual for all details and requirements before making a final design layout decision.

Designer See-Through 42" Wood Fireplace

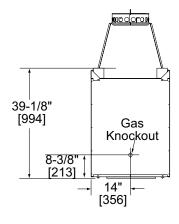
MODEL	FRONT WIDTH		BACK WIDTH		HEIGHT		DEPTH		FIREPLACE OPENING
DSR42	Actual	Framing	Actual	Framing	Actual	Framing	Actual	Framing	42" x 23"
	47"	48"	47"	48"	58-7/8"	39-1/8"*	28"	27"	



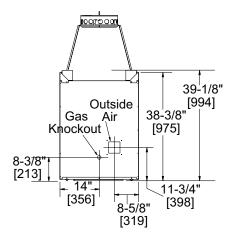
* Framing must be filled in to top of front standoff after unit is installed.



Front View



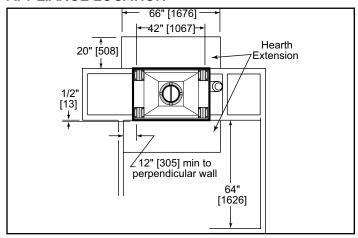
Left Side View



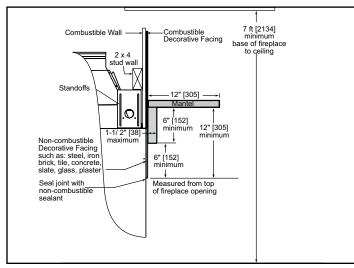
Right Side View

Specifications DSR42

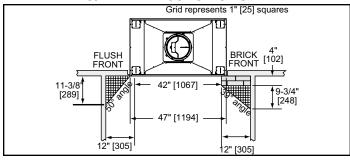
APPLIANCE LOCATION



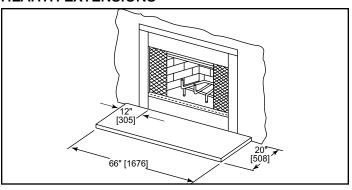
MANTEL PROJECTIONS



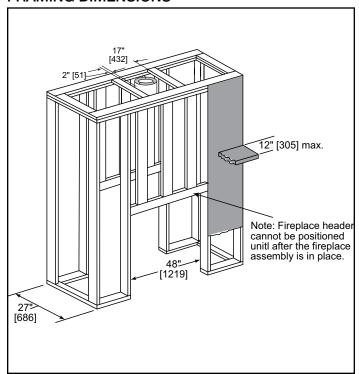
MANTEL LEG/WALL PROJECTIONS



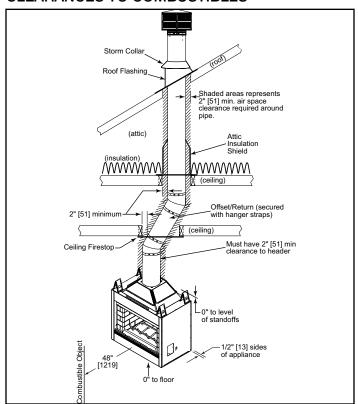
HEARTH EXTENSIONS



FRAMING DIMENSIONS



CLEARANCES TO COMBUSTIBLES



PRODUCT LISTING CODES				
US	UL 127			
CAN	ULC-S610			

Product information provided is not complete and is subject to change without notice. Product installation must adhere strictly to instructions accompanying product to avoid risk of fire and potential injury.

Additional information can be found online at www.majesticproducts.com



