Specifications ODLANAIG-48

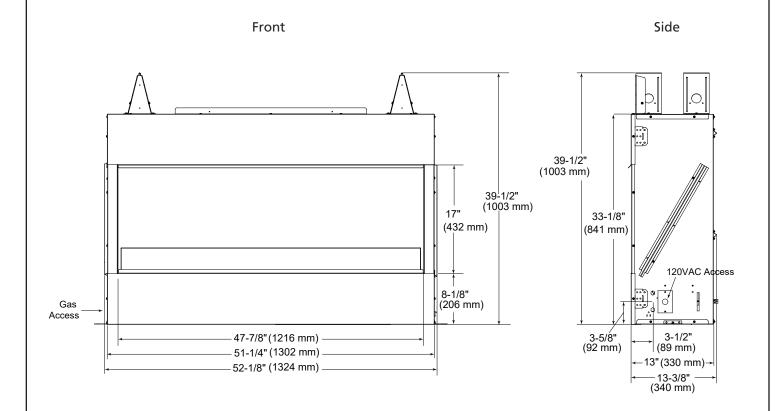


Please consult the manufacturer's installation manual for all details and requirements before making a final design layout decision.

# Lanai 48

48" Outdoor Gas Fireplace

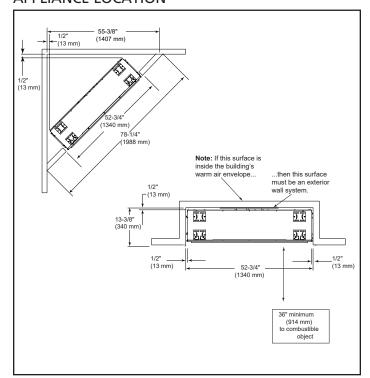
MODEL	FRONT WIDTH		BACK WIDTH		HEIGHT		DEPTH		VIEWING AREA
ODLANAIG-48	Actual	Framing	Actual	Framing	Actual	Framing	Actual	Framing	47-7/8" x 17" [1216 x 432]
	52-1/8" [1324]	52-3/4" [1340]	52-1/8" [1324]	52-3/4" [1340]	39-1/2" [1003]	39-3/4" [1009]	13-3/8" [340]	13-3/8" [340]	



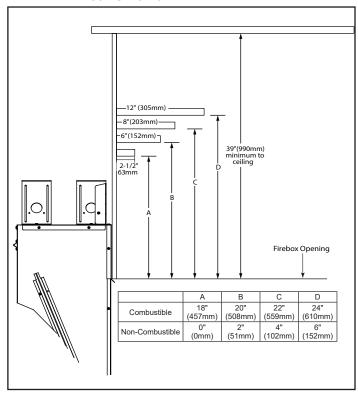
When utilizing the optional drain pan (ODLANAIG-48DP), please refer to installation manual for details.

Specifications **ODLANAIG-48** 

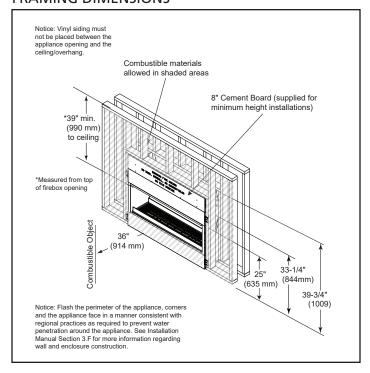
#### APPLIANCE LOCATION



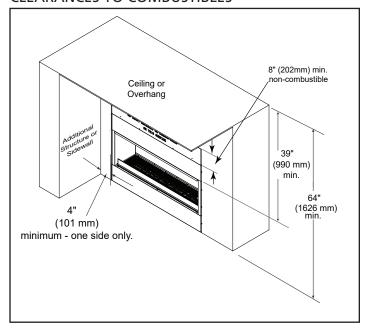
## **MANTEL PROJECTIONS**



## FRAMING DIMENSIONS



#### **CLEARANCES TO COMBUSTIBLES**



PRODUCT LISTING CODES				
US	ANSI Z221.97-2017			
CAN	CSA 2.41-2017			

Phone: 888-427-3973

Product information provided is not complete and is subject to change without notice. Product installation must adhere strictly to instructions accompanying product to avoid risk of fire and potential injury.

Additional information can be found online at www.fireplaces.com



