

# ELECTRIC FIREPLACES



### INTRODUCING REGENCY SKOPE

#### **ELECTRIC FIREPLACES**


The Regency Skope modern electric fireplace heaters are a class above the rest. These premium electric fireplaces fuse high-quality craftsmanship with elegant styling. The Skope series, available as a wall-mounted or built-in fireplace, provide stunning visuals and 3-dimensional depth. Enhanced, undulating flame effects and a deep bed of realistic logs or crystals give the Skope series unparalleled realism and a modern, clean aesthetic.

Regency Skope delivers much more than mesmerizing effects and a realistic fireside glow. Designed with the very latest LED technology and offering a choice of stunning fuel bed options, this innovative electric fireplace range lets you decide on the perfect ambiance to suit your décor with only your imagination to hold you back. Add the warmth and comfort of a fireplace to your home with a new Regency Skope electric fireplace.

#### **CHOOSE YOUR STYLE**

01 SKOPE SINGLE-SIDED (FOR A BUILT-IN FIREPLACE): Skope single-sided fireplaces are offered in three sizes and are designed to be built into the wall for a minimalist installation that integrates seamlessly with your interior.

02 SKOPE MULTI-SIDED (FOR CORNER OR BAY FIREPLACE): The Skope multi-sided fireplace allows you to create a two-sided or three-sided installation, for a unique focal point that provides a panoramic view of the stunning visuals.



### **ACCESSORIES**

#### IMMERSIVE LIGHTING SYSTEM

Regency Skope utilizes Chromalight technology to create an unmatched visual display with realistic, dancing flames. With over 39 different lighting combinations, the Regency Skope provides the flexibility to create ambiance and set the mood anytime, day or night.

Choose your look by combining one of three vivid flame colors with one of thirteen glowing ember light colors (or choose the cycle for the ultimate wow factor!). Regency Skope's immersive combination of flame lighting, up-lighting, and down-lighting produces realistic 3-dimensional flames to give you the comfort and ambiance of a fire without the need for wood or gas!

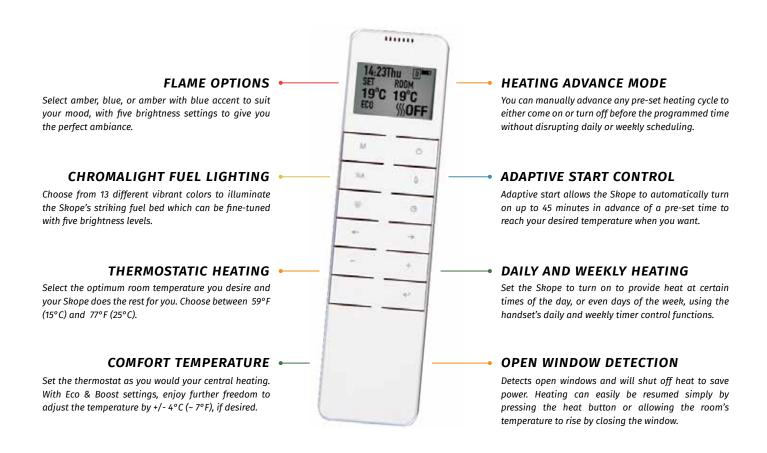




- Choice of three flame effects
- Immersive down lighting
- A selection of 13 vivid fuel bed colors

#### CREATIVE CONTROL

The Skope's advanced thermostatic handset gives you full control over the fire's host of features. Flames, fuel bed lighting and ambient heating can all be controlled independently to create the desired atmosphere with or without heat.





# REGENCY SKOPE | E110 43" Multi-sided Fireplace

#### **FEATURES**

- Can be installed as a two-sided corner or three-sided bay fireplace
- Chromalight immersive LED system
- o Three different flame options: amber, blue, amber with blue accent
- Choice of fuel effects that can be mixed and matched including logs, grey & clear pebbles and small & large ice crystals
- Over 5,000 BTU electric heater with blower
- Dynamic, sparkling fuel bed lighting can be set to one of 13 vibrant colors
- o 6 levels of adjustable brightness for flames and fuel bed
- Flames and fuel effect can be enjoyed with or without heat
- o 3-Prong Plug or Hardwire Kit included for installation flexibility
- Optional base finishing trims
- Optional mantle surround
- The safest choice for children and pets
- o Thermostatic remote control included

SPECIFICATIONS		
Width	45-7/16"	
Height	22-3/8"	
Depth	10-7/8"	
Flame Viewing Area	43" x 14"	







## REGENCY SKOPE | E105, E135, E195 Single-sided Fireplaces

#### **FEATURES**

- Chromalight immersive LED system
- o Three different flame options : amber, blue, amber with blue accent
- Choice of fuel effects that can be mixed and matched including logs, grey & clear pebbles and small & large ice crystals
- Over 5,000 BTU electric heater with blower
- O Dynamic, sparkling fuel bed lighting can be set to one of 13 vibrant colors
- o 6 levels of adjustable brightness for flames and fuel bed
- o Flames and fuel effect can be enjoyed with or without heat
- 3-Prong Plug or Hardwire Kit included for installation flexibility
- The safest choice for children and pets
- Thermostatic remote control included

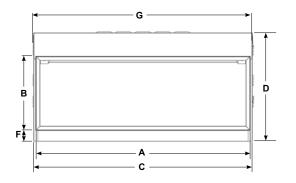
SPECIFICATIONS	E105	E135	E195
Width	44-4/8"	56-3/8"	80-1/8"
Height	22-1/16"	22-1/16"	22-1/16"
Flame Viewing Area	41" x 13"	53" x 13"	77" x 13"

6



#### **DIMENSIONS**

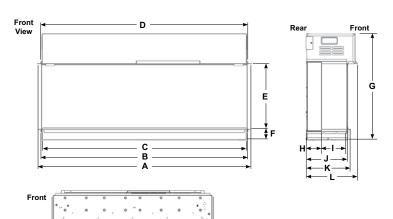
#### SKOPE E105, E135, E195 - SINGLE-SIDED FIREPLACES





	E105	E135	E195
A	43-3/16"	55-1/8"	78-3/4"
В	14-15/16"	14-15/16"	14-15/16"
С	44"	55-7/8"	79-7/8"
D	22-1/16"	22-1/16"	22-1/16"
E	10-5/8"	10-5/8"	10-5/8"
F	2-1/4"	2-1/4"	2-1/4"
G	44-4/8"	56-3/8"	80-1/8"

#### SKOPE E110 - MULTI-SIDED FIREPLACE

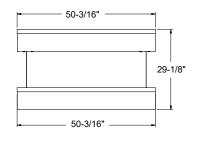


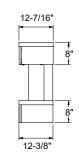
**NOTE:** A 15 AMP, 60Hz circuit is required for 120V installation. Additional appliances on the same circuit may exceed the current rating of that circuit. A dedicated circuit is highly recommended to prevent the circuit breaker from tripping or possible fuse failure.

DIMENSIONS	
A	45-7/16"
В	43-11/16"
С	43-5/16"
D	43-15/16"
E	13-7/8"
F	2-1/4"

DIMENSIONS		
G	22-3/8"	
Н	3-1/8"	
1	5-5/16"	
J	8-11/16"	
K	9-3/8"	
L	10-7/8"	

#### **SKOPE E110 - MANTLE DIMENSIONS**





DISCLAIMER: Please refer to the manual for the latest up to date installation details.

## regency-fire.com



©2020 FPI Fireplace Products International Ltd. Regency® is registered trademark of FPI Fireplace Products International Ltd. All rights reserved. Printed in Canada (05/20) Part no. 944-434

Your Regency Dealer