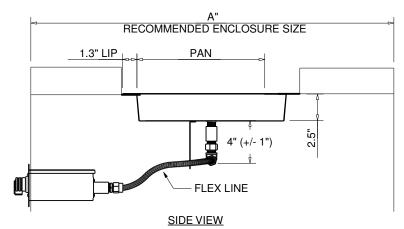
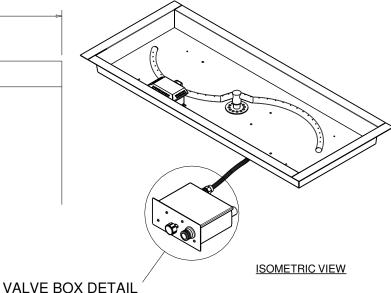


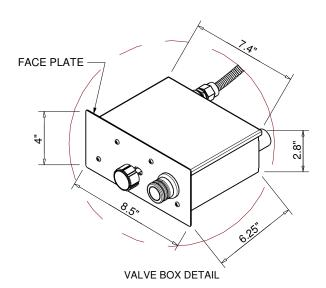
## Hearth Products Controls Co CSA CERTIFIED-OUTDOOR USE ONLY FOR COMMERCIAL AND RESIDENTIAL USE

HEARTH PRODUCTS CONTROLS 3050 PLAINFIELD RD. KETTERING, OH 45432 TOLL FREE: 1-877-433-7001

PHONE: (937) 433-7000 FAX: (937) 433-0704 www.hpcfire.com







## SPARK IGNITION BY AA BATTERY MATERIAL: 304 STAINLESS STEEL

WATERIAE. 304 GTAINEEGG GTEEE					
PART NUMBERS	PAN	DIMENSION CHART			
		BURNER		Α"	STND FLEX
		SIZE	BTU	A	LINE LENGTH
FPPK36X14-S-FLEX	36"X14"	30"X8"	75K	64LX32W	36"
FPPK42X14-S-FLEX	42"X14"	36"X8"	90K	64LX32W	36"
FPPK54X16-S-FLEX	54"X16"	48"X10"	140K	76LX38W	36"

## Notes:

- 1. PROPER VENTING
  - ENCLOSURES: Recommend 4 each 18 sq.in. vents on opposing sides (Minimum 2 each 18 sq.in. vents).
  - 2. GAS SUPPLY FOR USE WITH FIXED PIPING SYSTEMS OR FOR USE WITH SMALL TANKS UP TÓ 90K.
  - Natural Gas: Operating Supply Pressure: Minimum: 6.0" W.C.; Maximum: 7.0" W.C.
- LP Gas: Operating Supply Pressure: Minimum: 10.0" W.C.; Maximum: 11.0" W.C.

IMPORTANT: Ensure any flex line that may be used from the permanent main fuel supply to the product is rated to the stated max btu of the product and certified to ANSI Z21.75\*CSA 6.27.

- 5. MODIFCATION OF PRODUCT WILL VOID ANY CERTIFICATION AND WARRANTY.
- 6. FOLLOW ALL MANUFACTURER INSTALLATION INSTRUCTIONS AND LOCAL CODES.
- 7. ALL DIMENSIONS ARE CONSIDERED TRUE AND REFLECT MANUFACTURER'S SPECIFICATIONS AS OF THE REVISION DATE.
- 8. DO NOT SCALE DRAWING.
- 9. THESE DRAWINGS ARE FOR SIZING AND PLANNING PURPOSES. ALL INFORMATION CONTAINED HEREIN WAS CURRENT AT THE TIME OF DEVELOPMENT. THE MANUFACTURER'S RESPONSIBLE FOR THE ACCURACY OF THE DRAWING.
- 10. CONTRACTOR'S NOTE: FOR PRODUCT AND COMPANY INFORMATION VISIT www.CADdetails.com/info REFERENCE NUMBER 771-053.



PUSH BUTTON/FLAME SENSING FIRE PIT INSERT - WITH FLEX LINE RECTANGLE PAN - FPPK

771-053 REVISION DATE 4/13/2017