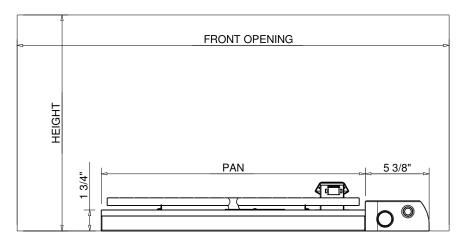


Hearth Products Controls Co CSA CERTIFIED-OUTDOOR USE ONLY FOR COMMERCIAL AND RESIDENTIAL USE



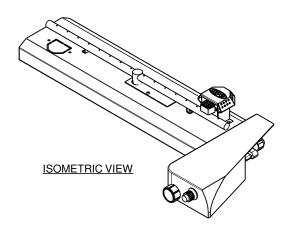
FRONT ELEVATION

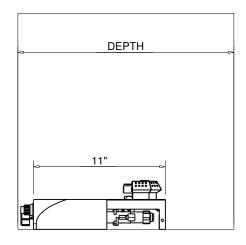
SPARK IGNITION BY AAA BATTERY MATERIAL: 304 STAINLESS STEEL

PART NUMBERS	STND BTU	DIMENSION CHART		MINIMUM FIREPLACE OPENING		
		PAN	BURNER	HEIGHT	FRONT OPENING	DEPTH
LBOF27PBFS	50K	22"	21"	18"	36"	18"
LBOF33PBFS	75K	28"	27"	18"	42"	18"
LBOF51PBFS	100K	46"	45"	18"	60"	18"
LBOF63PBFS	110K	58"	57"	18"	72"	18"
LBOF75PBFS	120K	70"	69"	18"	84"	18"
LBOF87PBFS	130K	82"	81"	18"	96"	18"

HEARTH PRODUCTS CONTROLS 3050 PLAINFIELD RD. KETTERING, OH 45432 TOLL FREE: 1-877-433-7001

PHONE: (937) 433-7000 FAX: (937) 433-0704 www.hpcfire.com





SIDE ELEVATION

Notes

- 1. FOR USE WITH FIXED PIPING SYSTEMS ONLY.
- 2. NOT FOR USE WITH SMALL TANKS.
- 3. MODIFCATION OF PRODUCT WILL VOID ANY CERTIFICATION AND WARRANTY.
- 4. FOLLOW ALL MANUFACTURER INSTALLATION INSTRUCTIONS AND LOCAL CODES.
- 5. ALL DIMENSIONS ARE CONSIDERED TRUE AND REFLECT MANUFACTURER'S SPECIFICATIONS AS OF THE REVISION DATE.
- 6. DO NOT SCALE DRAWING.
- 7. THESE DRAWINGS ARE FOR SIZING AND PLANNING PURPOSES. ALL INFORMATION CONTAINED HEREIN WAS CURRENT AT THE TIME OF DEVELOPMENT. THE MANUFACTURER'S RESPONSIBLE FOR THE ACCURACY OF THE DRAWING.
- CONTRACTOR'S NOTE: FOR PRODUCT AND COMANY INFORMATION VISIT www.CADdetails.com/info REFERENCE NUMBER 771-071.

△WARNING						
	NG	LP				
ALTITUDE (FT)	0-4,500	0-4,500				
MINIMUM INLET GAS SUPPLY PRESSURE	4.5" InWc (11.2mb)	11" InWc (27.4mb)				
MAXIMUM INLET GAS SUPPLY PRESSURE	7" InWc (17.4mb)	13" InWc (32.4mb)				
MANIFOLD PRESSURE (UNDER FLOW CONDITIONS)	3.5" InWc (8.4mb)	10" InWc (25mb)				



PUSH BUTTON IGNITION OUTDOOR FIREPLACE INSERT - 2/11/2019
PBFS LINEAR BURNER - FLAME SENSING