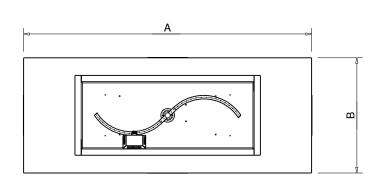
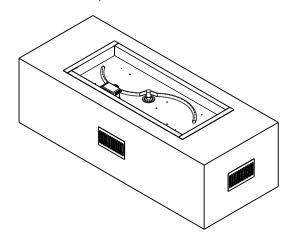



Hearth Products Controls Co FIRE PIT INSERT CSA CERTIFIED-OUTDOOR USE ONLY FOR COMMERCIAL AND RESIDENTIAL USE

HEARTH PRODUCTS CONTROLS 3050 PLAINFIELD RD. KETTERING, OH 45432 TOLL FREE: 1-877-433-7001 PHONE: (937) 433-7000

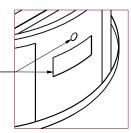
FAX: (937) 433-0704 www.hpcfire.com







FRAME IS PRE-CUT FOR FPPK OR MLFPK BUT NOT HARDIBOARD



ELECTRONIC IGNITION (EI)						
PART NUMBERS	STND	DIMENSION CHART			POWER	INSERT
	BTU	A"	B"	C"	FOWLR	INSERI
U60X24/SFIRECEK	75K	60	24	18	120VAC OR 24VAC	36X14SSEI-S
PUSH BUTTON/FLAME SENSING (FPPK)						
PART NUMBERS	STND	DIMENSION CHART			POWER	INSERT
	BTU	A"	B"	C"	TOWLIT	INOLITI
U60X24/SFIREFPPKCEK	75K	60	24	18	AA BATTERY	FPPK36X14-S
MATCH LIT (MLFPK)						
PART NUMBERS	STND	DIMENSION CHART			POWER	INSERT
	BTU	A"	B"	C"	TOVVEIL	INOLITI
U60X24/SFIREMLFPKCEK	65K	60	24	18	-	MLFPK36X14-S

EI MODELS INCLUDE: ENCLOSURE, FULLY ASSEMBLED INSERT, INPUT FLEX LINE AND INSTRUCTIONS

FPPK MODELS INCLUDE:

ENCLOSURE, FULLY ASSEMBLED INSERT. MOUNTING SLEEVE AND **INSTRUCTIONS**

MLFPK MODELS INCLUDE:

ENCLOSURE, FULLY ASSEMBLED INSERT AND INSTRUCTIONS

INSERT: 36" X 14"

- 1. CONSTRUCITON 22 GAUGE GALVANIZED STEEL WELDED FRAME AND 1/2" HARDIBOARD SHELL AND WEIGHS 150 LBS.
- 2. ALL ENCLOSURES INCLUDE REQUIRED 4 each 18 SQ/IN VENTS ON OPPOSING SIDES. ADEQUATE DRAINAGE IS NEEDED.
- 2. FOLLOW ALL MANUFACTURER INSTALLATION INSTRUCTIONS AND LOCAL CODES.
- 3. ALL DIMENSIONS ARE CONSIDERED TRUE AND REFLECT MANUFACTURER'S SPECIFICATIONS AS OF THE REVISION DATE.
- 4. DO NOT SCALE DRAWING.
- 5. THESE DRAWINGS ARE FOR SIZING AND PLANNING PURPOSES. ALL INFORMATION CONTAINED HEREIN WAS CURRENT AT THE TIME OF DEVELOPMENT. THE MANUFACTURER'S RESPONSIBLE FOR THE ACCURACY OF THE DRAWING.
- 6. CONTRACTOR'S NOTE: FOR PRODUCT AND COMANY INFORMATION VISIT www.CADdetails.com/info REFERENCE NUMBER 771-065.

