





Brunch on the terrace in early spring. Holiday cocktails on the deck. Now you can extend the outdoor living and entertaining season by more than three months in temperate areas to year-round in milder climates with an Infratech electric heating system. Our products offer eco-friendly, customized warmth that enhances the comfort of your outdoor spaces. Choose from a versatile range of options, to seamlessly blend into the design of your home or commercial property.

CONTENTS

INFRARED BASICS

Dial up the comfort – without harming the environment.



PRODUCTS

6-15

Bring year-round indoor comfort to an outdoor living space.



INSTALLATION

Versatile options. Zone heaters for energy efficiency.

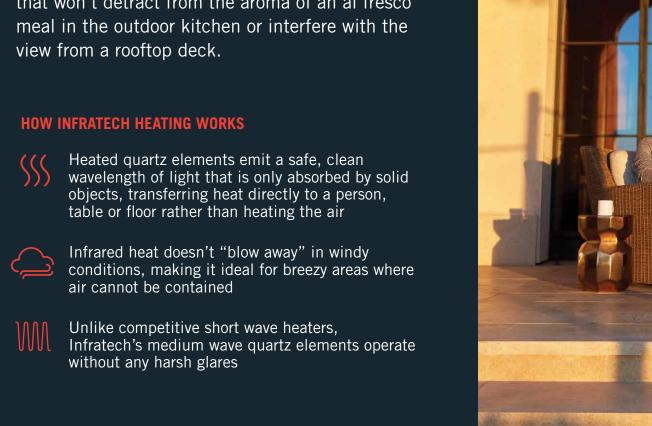


16-27

4-5

eco-friendly, emission-free, ambient warmth.

Discover a sustainable comfort heat source for outdoor living and entertaining spaces. Infratech electric heaters are over 90% energy efficient, operate for just pennies per hour, and emit a subtle, pleasing glow that will not blow away in windy conditions. Enjoy odorless, radiant warmth that won't detract from the aroma of an al fresco meal in the outdoor kitchen or interfere with the view from a rooftop deck.





Energy-efficient comfort heat with all the ambience — and zero emissions.







Why Infratech is the sustainable heating choice

INFRATECH ELECTRIC HEATERS

- Convert over 90% of input energy directly into radiant heat.
- Operate with zero greenhouse gases or odors.
- Do not require ventilation and have no refillable tanks.
- Are UL Listed for indoor and outdoor use.
- Are less expensive to purchase and operate than traditional outdoor heating options.
- Have minimal clearance requirements.
- · Are virtually maintenance-free.
- Offer infinite heat intensity control and zoning capabilities with timer and remote options.
- Emit a pleasing, ambient glow compared to the harsh glare of short wave heaters.

TRADITIONAL GAS-FIRED HEATERS AND OUTDOOR FIREPLACES

- Are often less than 50% efficient.
- Emit carbon monoxide and hazardous gases as a by-product of fuel combustion.
- · Require ventilation.
- Require refills of propane tanks or wood.
- Feature larger profiles.
- Cost more to acquire and maintain.
- · Provide little to no heat control.
- Produce smoke that can be hazardous in drought-prone regions or windy conditions.

the right heaters for every project.

Outdoor living spaces come in all sizes, styles and layouts. With Infratech, you can choose the heater profiles, sizes and capacities to add premium comfort to any space. Our heaters can bring optimal comfort to a single room or expansive property, in spaces where ceilings are high or low, or in areas where heaters are sheltered from the elements or exposed on a trellis or pole.



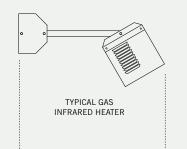






Infratech is a partner of choice among leading architects, interior designers and engineers because we offer a broad range of heating system options to complement their vision.

INFRATECH ELECTRIC HEATERS HAVE A SMALLER, SLEEKER PROFILE THAN TYPICAL GAS INFRARED HEATERS





INFRATECH W-SERIES AND WD-SERIES HEATERS



INFRATECH C-SERIES AND CD-SERIES HEATERS



INFRATECH SL-SERIES SLIMLINE HEATER



our new *C-Series*.

Infratech's new Contemporary Series heaters are designed to maximize comfort and design impact in high visibility spaces. Features like floating mounts with inset mounting brackets combine a sleeker profile with concentrated heat output, for optimal warmth and style.

C-SERIES SINGLE ELEMENT HEATERS



- Our new C-Series fixtures are developed for use in high visual impact locations where their sleek design blends seamlessly. They offer significant heat output for mounting heights of 7-11 feet.
- Features include: durable 304 stainless steel construction, recessed installations, and inset mounting brackets that create a "floating" effect when mounted.
- Choose from 1,500-4,000 watt and 120-480 volt capacities.
- Compatible with our custom controls for larger-scale residential or commercial use.
- Choose from brushed stainless steel, standard and custom color finish options.



CD-SERIES DUAL ELEMENT HEATERS



- Our powerful new dual-element CD-Series fixtures provide concentrated heat for larger scale applications in high visual impact locations.
 Designed for mounting heights of 8-14 feet.
- Features Include: durable 304 stainless steel construction, recessed installations, and inset mounting brackets that create a "floating" effect when mounted.
- Choose from 3,000-6,000 watt and 208-480 volt capacities.
- Typically installed with our custom controls, to vary the electric load for comfortable heat in a wide range of conditions.
- May also be installed with Duplex/Stack Switches for effectively a half-power or full-power option.



SL-SERIES SLIMLINE SINGLE ELEMENT HEATERS



- Sleek, streamlined Slimline single element heaters are ideal for surface mount applications up to 11 feet.
- Features include: modern styling, brushed stainless steel trim with optional dark contrasting housing, narrow profile, and a T-slot for flexible mounting options.
- Choose from 1,600 watt, 2,400 watt, 3,000 watt or 4,000 watt capacities.
- Available in durable anodized aluminum housing finishes (Silver, Bronze, and our all-black Slimline Shadow™) that are capable of withstanding years of outdoor use.

W-SERIES SINGLE ELEMENT HEATERS



- Our classic W-Series fixtures are ideal for most basic installations.
- Features include: durable 304 stainless steel construction, minimal clearance requirements, recessed mounting options, short standoffs and mounting heights between 7-11 feet.
- Choose from 1,500-4,000 watt and 120-480 volt capacities.
- Compatible with our custom controls for largerscale residential or commercial use.
- Choose from brushed stainless steel, standard and custom color finish options.

WD-SERIES DUAL ELEMENT HEATERS



- High-powered, dual-element WD-Series fixtures provide more concentrated heat for recessed installations, premium outdoor heating applications, large scale coverage needs, and spaces with 8-14 foot mounting heights.
- Typically installed with our custom controls, to vary the electric load for comfortable heat in a wide range of conditions. Fabricated from durable 304 stainless steel for years of exterior use.
- Choose from 3,000-6,000 watt and 208-480 volt capacities.
- May also be installed with Duplex/Stack Switches for effectively a half-power or full-power option.









custom controls.
for a customized climate.

As a pioneer and leader in infrared comfort heat, Infratech offers the widest range of control options in our industry, for performance and style that seamlessly integrates with your property. Whether you're seeking zoning capabilities, convenient operation or style, there's an Infratech control option that's ideal for your project.

Why choose one of Infratech's three custom controls:

- The convenience to adjust heating intensity, optional timer functions, and maximize energy efficiency and ease of operation.
- The ability to create multiple heating zones with one or more heaters in each zone.
- Relay Panels are custom built to be job specific for your project, with wiring diagrams provided.
- Infratech is a UL 508 Listed Control Manufacturer. All of our custom controls are assigned a UL Listed number and are tested to align with our quality standards before leaving our factory.
- All controls and panels are covered by our Three-Year Warranty – the most extensive in the industry.



Solid State Control Package

- Adjust heating intensity, to achieve the ideal comfort for your space.
- Enjoy Zone Heating the capability to control one or more heaters to heat specified target areas within a large-scale space with a single touch.
- Use the Solid State Relay Panel and Zone Analog Controller (with or without optional timer). They are designed to work in conjunction with each other and are project specific.
- All Analog Controllers are also available in white, by special order.



Home Management Systems

- Integrate Infratech's heaters directly into your home management system, so you can get the most automation control out of your living space.
- Control the heat without leaving your seat by using Infratech's Home Management Panel in conjunction with your systems interface.
- Choose from a wide range of programming options available through your home management system, including the ability to save preferred heat settings for off-site control via mobile device.
- Enjoy compatibility with top selling systems like Lutron,™ Crestron,™ Control 4,™ and others.



Universal Control Package

- Install and control your Infratech heaters using any 120V lighting dimmer of your choice, to coordinate with your home or commercial property's décor – an Infratech exclusive.
- Use the included 120V Universal Slide Dimmer, provided for convenience (timer also included).
- Create multiple heating zones an ideal feature for larger or commercial properties.
- Remotely control your heating system from a smartphone or tablet via a Wi-Fi/Bluetooth® compatible device that can be purchased from a third party to achieve this function.



adjust your comfort.

When you specify an Infratech heating system, you can choose from a broad array of controls. Whether you are seeking the simple functionality of an On/Off Switch or looking for advanced programming capabilities, Infratech controls offer the flexibility and performance to best meet the needs of any residential or commercial property.

Solid State Control Packages

ZONE ANALOG CONTROLLERS

30-4034 3 Zone Analog Controller



DIGITAL TIMER:

Intervals of 15 min, 30 min, 60 min, 2 hours, and 4 hours

ON/OFF SWITCHES: Capability to turn heaters on and off in each zone

All Controllers are NEMA 12 RATED.

and can be exposed to mist, but not direct rain.

> All Relay Panels are NEMA 4 RATED. and completely weather resistant.

Maximum of 9,000 watts @ 240V or 8.000 watts @ 208V per relay.



30-4032 1 Zone **Analog Controller**



30-4033 2 Zone Analog Controller



30-4035 4 Zone Analog Controller



30-4045 1 Zone Analog Controller w/ Digital Timer



30-4047 3 Zone Analog Controller w/ Digital Timer



30-4048 4 Zone Analog Controller w/ Digital Timer



All Zone Analog Controllers also available in white (special order)

SOLID STATE RELAY PANEL

For use in conjunction with Zone Analog Controllers.



30-4051 1 Relay Panel **30-4052** 2 Relay Panel

30-4055 5 Relay Panel 30-4053 3 Relay Panel

30-4056 6 Relay Panel

UNIVERSAL CONTROL RELAY PANEL

A complete solution that will work with almost any 120V Lighting Control.



30-4071 1 Relay Universal Panel

30-4072 2 Relay Universal Panel

30-4073 3 Relay Universal Panel

30-4074 4 Relay Universal Panel 30-4075 5 Relay Universal Panel

30-4076 6 Relay Universal Panel

HOME MANAGEMENT RELAY PANEL

For use in conjunction with your home management system.



30-4061 1 Relay Home Management Panel

30-4062 2 Relay Home Management Panel

30-4066 6 Relay Home Management Panel

Value Controls

From Simple On/Off Switches to Duplex Stack Switches to INF Input Regulators, Infratech offers an assortment of Value Controls, to help you enjoy efficient ease of use that's compatible with any budget. All assemblies are available in different configurations, including In-Wall or Surface Mount options, with or without weatherproof covers.

SIMPLE ON/OFF SWITCHES

Designed for use with all single element heaters.

- Low cost control option for all single element heaters.
- Each heater must have its own On/Off Switch.
- Range 120/277 VAC (20 amps) max per switch).

DUPLEX STACK SWITCHES

Designed for use with all dual element heaters.

- · Low cost control option for all dual element heaters.
- · Ability to turn on and off each element independently, providing effectively half power/full power capabilities.
- Range 120/277 VAC (20 amps max per switch).

INF INPUT REGULATORS

Designed only for use with single element heaters.

- Low cost control option for single element heaters up to 3,000 watts (maximum 15 amps).
- Not a dimmer INF gently cycles the heater on/off at regular intervals when not on full power.
- Each heater must have its own. INF Input Regulator.

IN-WALL FOR INDOOR OR PROTECTED OUTDOOR AREAS

 Regulator Part Numbers listed below are for 240V (also available for 120V).

IN-WALL FOR INDOOR OR PROTECTED OUTDOOR AREAS





14-4410 Single Flush Mount w/ Weatherproof Cover

14-4420 Single Surface Mount w/ Weatherproof Box

14-4425 Dual Surface Mount w/ Weatherproof Box

14-4415 Dual Flush Mount w/ Weatherproof Cover

SURFACE MOUNT FOR EXPOSED OUTDOOR AREAS

14-4400 Single SS Wall Plate w/ Gang Box 14-4405 Dual SS Wall Plate w/ Gang Box

IN-WALL FOR EXPOSED OUTDOOR AREAS

IN-WALL FOR INDOOR OR PROTECTED OUTDOOR AREAS





14-4300 Single SS Wall Plate w/ Gang Box 14-4305 Dual SS Wall Plate w/ Gang Box

IN-WALL FOR EXPOSED DUTDOOR AREAS





14-4310 Single Flush Mount w/ Weatherproof Cover

14-4200 Single SS Wall Plate w/ Deep Gang Box 14-4205 Dual SS Wall Plate w/ Deep Gang Box





14-4315 Dual Flush Mount w/ Weatherproof Cover

SURFACE MOUNT FOR EXPOSED OUTDOOR AREAS



14-4320 Single Surface Mount w/ Weatherproof Box 14-4325 Dual Surface Mount w/ Weatherproof Box

IN-WALL FOR EXPOSED OUTDOOR AREAS







14-4210 Single Flush Mount w/ Weatherproof Cover 14-4215 Dual Flush Mount w/ Weatherproof Cover

SURFACE MOUNT FOR EXPOSED OUTDOOR AREAS







14-4220 Single Surface Mount w/ Weatherproof Box 14-4225 Dual Surface Mount w/ Weatherproof Box

- 30-4063 3 Relay Home Management Panel 30-4064 4 Relay Home Management Panel
- 30-4065 5 Relay Home Management Panel
- Note: Requires 0-10V DC Signal



a *smarter*, hands-free home.

Our products are built to deliver comfort and convenience — which is why they're compatible with the latest trends in home automation technology. Infratech is the only outdoor comfort heat provider that enables smart home integration — whether your space is wired with a comprehensive home management system, or configured for voice-activated, hands-free automation via mobile device or a smart home assistant.

From smart home to voice activation and everything in between – exclusively with Infratech.

- Infratech's exclusive Universal Control Package can be paired with any CFL- and LED-friendly 120-volt dimmer switches, to enable remote control using a mobile device, or hands-free voice activation via apps compatible with Alexa, Siri or the Google Home Assistant and smart home assistants like the Amazon Echo, Apple HomePod or Google Home Smart Speaker.
- Infratech's Home Management Panel is compatible with top-selling systems like Lutron[™], Crestron[™], Control 4[™], and others. Infratech's simple interface uses a 0-10V DC Signal for streamlined installation and straightforward programming.

 Select from an assortment of decorative switches, wall plates and operator interfaces to control your Infratech heaters through your home management system – or select the switches of your choice, using our Universal Control Panel.

GETTING STARTED IS EASY

- A licensed electrician can guide you to the solution that's best and help you choose the right controls to configure your system.
- Every smart home has its own unique needs. See how others are achieving their goals and view smart home installations at: www.infratech-usa.com/blog.



Minarc's design philosophy inspires the development of fluid spaces that seamlessly merge interiors with exteriors.



To promote year-round comfort, Minarc flush-mounted Infratech WD-Series heaters in a dining space that invites the outdoors in.

INFRATECH VISIONARY:

Minarc Design



Founded by native Icelanders Erla Dögg and Tryggvi, this award-winning architecture firm's work is distinguished by an outside-in, inside-out ethos grounded in a deep appreciation of nature.

We are always taking not just the inside out, but also taking the outside in, to even further blur the lines between inside and out.

Minarc strives to make the most of a site's size, climate and geography while minimizing waste, and eco-conscious practices are holistically incorporated into every project. Whether the team is reusing materials or exploring efficient ways to utilize space, they seek to help clients enjoy all that they have.

ERLA DÖGG AND TRYGGVI, Architects and Principals SANTA MONICA. CA

FOR MORE VISIONARIES, PLEASE VISIT INFRATECH-USA.COM/VISIONARIES

designed to achieve your vision.

With versatile mounting options that include wall, pole, ceiling or Infratech's best-selling flush mount option, Infratech heating systems provide ultimate comfort while blending seamlessly into the surrounding décor – whether it's an outdoor living room or restaurant patio. Our heaters have minimal clearance requirements, are easy to install and operate, and are UL listed for as low as seven feet.





seamless. streamlined. stylish.



Flush mount installation from Infratech

Infratech's flush mount installation option has long been a customer favorite among the interior designers, architects and engineers who develop today's most sought-after commercial and residential properties.

HERE'S WHY:

 Flush-mounted Infratech heaters are as stylish as they are versatile, combining the benefits of ambient warmth with a clean, seamless look that vanishes into the décor of a space.

- Heaters can be flush mounted with the edges exposed, or can be covered by a drywall, plaster, stucco, or tongue-in-groove wood ceiling treatment.
- Flush mounting is a great choice for rooms with flat ceilings (cannot be mounted on a ceiling that is sloped or pitched), and will not disrupt a space's structural or aesthetic design.
- Remember to always use a licensed contractor for installation.




flush mount basics.

WHEN TO FLUSH MOUNT

- Choose the 304 stainless steel C-Series/CD-Series or W-Series/WD-Series heaters and frames in the appropriate sizes for your space.
- Select a heater capacity between 2,000 6,000 watts, depending upon whether you're using a single or dual element heater.
- Select an area with a flat ceiling and minimum 2" x 8" studs, where the heater can face straight down when recessed.
- Avoid flush mounting the heater close to a ceiling fan or light fixture.
- To complete a flush mount installation, you will need to hire a licensed electrical contractor.

WARNING: Heaters cannot be flush mounted on a sloped/pitched ceiling





MATCHING COLORED FRAME OVER FINISHED CEILING



Flush mount your heater in four simple steps

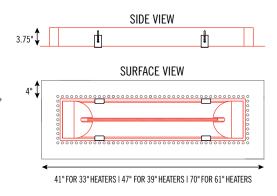
STEP 1

Frame the pocket that will house the heater with a one hour-rated fire containment box. Note: Frame and heaters cannot be mounted on a sloped/pitched ceiling.



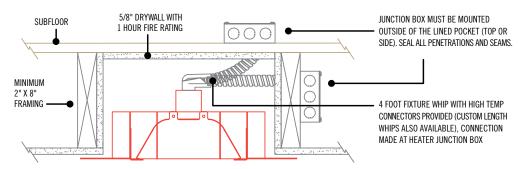
STEP 3

Install the frame into the finished pocket. You may choose to leave all four inches of the trim exposed, or partially cover it with a decorative ceiling (1/2" clearance is required from ventilation holes).



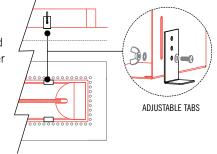
STEP 2

The junction box must be mounted outside of the lined pocket. You can choose to mount the junction box in a variety of locations, depending upon where you'll be accessing it.



STEP 4

Install the heater (heater must face horizontal to the floor) and adjust the tabs to set the heater flush with finished ceiling.




FOR VIDEO INSTRUCTIONS, VISIT INFRATECH-USA.COM/ FLUSH-MOUNT OR SCAN



colors and finishes for residential and commercial style.

Choose from Infratech's range of standard and custom color and finish options, for a look that seamlessly aligns with the décor of a luxury residence, hotel, restaurant or resort.







Color and finish options

- Infratech heaters are available in a brushed stainless steel finish, along with a variety of standard color options that include the samples shown.
- You may also choose your own custom color finish (by special order) that complements your wall or ceiling treatments.
- All Infratech colors are powder coated over 304 stainless steel and baked to achieve a long lasting, fade-and corrosion-resistant finish.
- Flush mount installations require powder coating the frame, rather than the heater itself, to achieve the desired look.

VIRTUALLY ANY CUSTOM COLOR AVAILABLE









C-SERIES | CD-SERIES | W-SERIES | WD-SERIES





BISCUIT

BRONZE



ALMOND

GREY



BEIGE





SL-SERIES





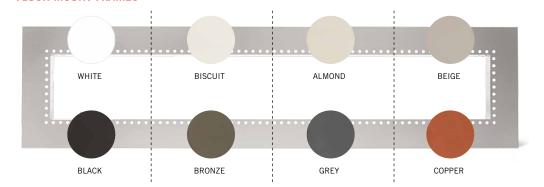


COPPER

ALL BLACK SLIMLINE SHADOW™

FLUSH MOUNT FRAMES

BLACK



INFRATECH VISIONARY:

Park Slope Design



This award-winning firm is led by HGTVfeatured landscape designer and exhibiting painter Joan Grabel, who brings her background and sensibility as a fine artist to each project she undertakes.

Infratech is a high end, beautiful product. It's streamlined."

Grabel approaches the landscape with a love of color and form, uniting aesthetic appeal and function with an eco-conscious foundation. She strives to design beautiful, livable and durable outdoor spaces that complement her clients' lifestyles and exist in harmony with nature.

JOAN GRABEL, Designer and Principal SANTA MONICA, CA AND SANTA FE, NM

FOR MORE VISIONARIES, PLEASE VISIT INFRATECH-USA.COM/VISIONARIES





welcome guests in comfort and style.

When you own and operate the most exclusive restaurants, nightclubs, hotels and resorts, Infratech heating systems can bring much more than comfort. They can also boost your bottom line – by increasing seating opportunities and table turns for diners and guests on patios, terraces, verandas and decks. Our team collaborates with leading architects, designers and engineers during initial planning stages, to provide comprehensive, low-profile heating systems that add custom-controlled, energy-efficient, ambient warmth without detracting from your property's aesthetic impact.

Why Infratech is the perfect addition to your commercial space

RADIANT, TARGETED WARMTH

- Infratech infrared heaters do not waste heat in a 360° circle, like many gas heating options.
- Infratech infrared heaters transfer heat directly to objects; warmth will not "blow away" in windy conditions.
- Infratech electric infrared heaters are ideal for outdoor spaces like rooftop decks, al fresco dining rooms or valet waiting areas.

AN ARRAY OF MOUNTING OPTIONS

- Our heaters are readily found beneath canvas awnings, nestled under beams, flush-mounted into a ceiling treatment or pole-mounted on a poolside deck.
- Select flush mount, ceiling mount, wall mount or pole mount options.
- Our heaters have minimal clearance requirements and are UL Listed for as low as seven feet.
- We offer a range of sizes, wattages and voltages, to meet the needs of your space.
- You may also choose from a wide selection of standard and optional custom color finishes, to complement or match wall or ceiling treatments.

THE CONVENIENCE TO CUSTOMIZE YOUR CLIMATE

- Infratech heaters can be grouped and regulated in different zones, for the ability to adjust comfort while minimizing energy consumption.
- We offer an array of control packages that can accommodate commercial spaces of all sizes.
- Our technical customer service team can provide assistance to determine correct heater, control, color and mounting options.

LASTING ENERGY EFFICIENCY AND VALUE

- Infratech electric heaters require no refillable tanks and are virtually maintenance free.
- Over 90% energy efficient operation provides energy savings over time.
- Infratech heaters are fabricated from durable 304 stainless steel.
- Infratech quartz elements are rated for 5,000 running hours of continuous use.
- Infratech's Three-Year Warranty is the most extensive in the industry.





HOW INFRATECH CAN HELP ADD REVENUE TO A COMMERCIAL PROPERTY



Offer guests more seating and get more nights of use from an outdoor patio or terrace space.

EXAMPLE:

20 patio tables (4 people per table) X an additional 60 days/nights a year outside = 4,800 customers a year 75% occupancy = 3,600 customers per year / average \$25 spending per person adds \$90,000 in revenue per year



Accommodates outside smokers and waiting areas



Adds warmth for patrons in outdoor valet service areas



choosing your Infratech system.

STEP 1

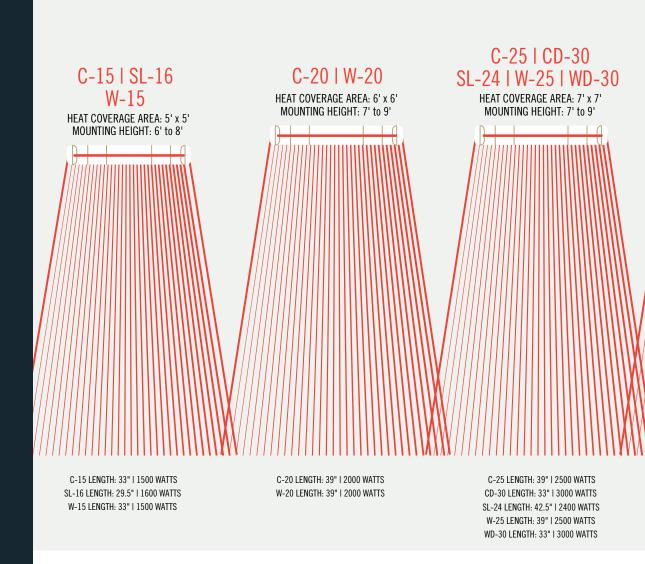
Measure the dimensions and mounting heights of the area you want to heat.

STEP 2

Select the heater(s) that will work both functionally and aesthetically for your space. Consider heater size, quantity, color and mounting options.

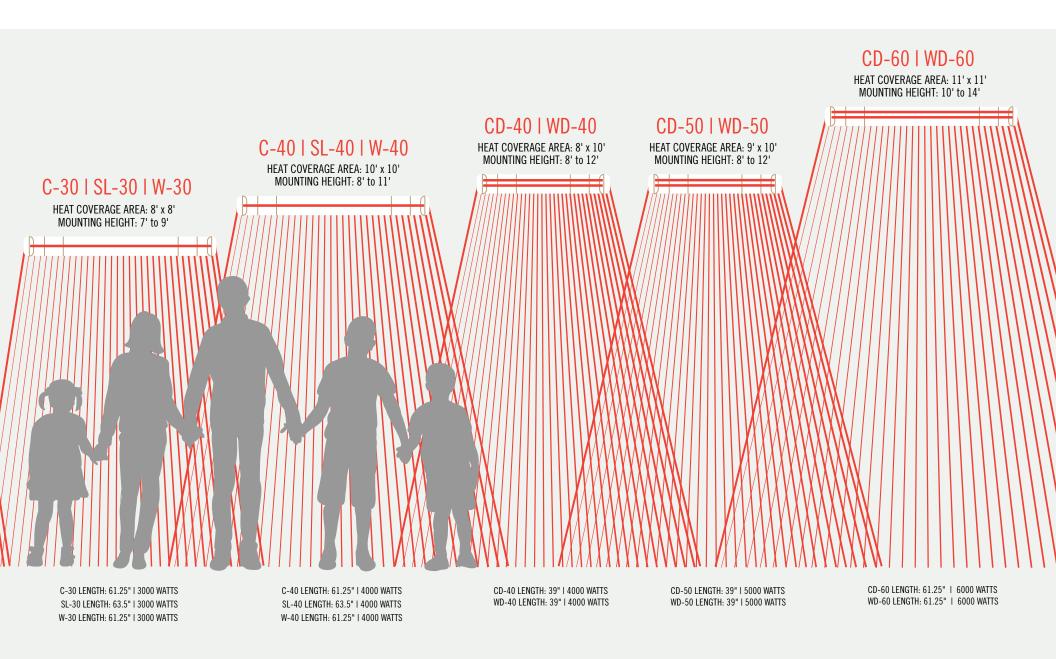
STEP 3

Choose the control option that works best for your space, needs and budget.



C=C-SERIES SINGLE ELEMENT HEATERS (WIDTH: 8.19")
CD=CD-SERIES DUAL ELEMENT HEATERS (WIDTH: 8.19")

SL=SLIMLINE SINGLE ELEMENT HEATERS (WIDTH: 4.75")



W=W-SERIES SINGLE ELEMENT HEATERS (WIDTH: 8.19")
WD=WD-SERIES DUAL ELEMENT HEATERS (WIDTH: 8.19")

Note: Indoor or well-protected environments will generally exceed average coverage. Heaters may provide less than average coverage in extremely cold or windy conditions.

Parts List and Specifications

C-SERIES			CD-SERIES				SL-SERIES		N	W-SERIE	S		WD-	SERIES		
The state of the s			The state of the s							The state of the s			1			
								CONT	ROL OPTIONS			MOUNTING	OPTIONS			
PART NUMBER	MODEL	LENGTH	BTUS	WATTS	VOLTS	AMPS	SHIPPING WEIGHT	ON/OFF SWITCH		INPUT EGULATOR	CUSTOM CONTROLS	W-33 FLUSH MOUNT FRAME	W-39 FLUSH MOUNT FRAME	W-61 FLUSH MOUNT FRAME	W-39 POLE MOUNT	W-61 POLE MOUNT
C-SERIES (3	04 STAINLESS S	TEEL)														
21-3000	C-1512 SS	33"	5,118	1,500	120	12.5	12	•		•		•				
21-3015	C-2024 SS	39"	6,824	2,000	240	8.3	13	•		•	•		•		•	
21-3100	C-2524 SS	39"	8,530	2,500	240	10.4	13	•		•	•		•		•	
21-3200	C-3024 SS	61-1/4"	10,236	3,000	240	12.5	20	•		•	•			•		•
21-3300	C-4024 SS	61-1/4"	13,648	4,000	240	16.7	20	•			•			•		•
CD-SERIES (304 STAINLESS	STEEL)														
21-4000	CD-3024 SS	33"	10,240	3,000	240	12.5	13		•		•	•				
21-4100	CD-4024 SS	39"	13,648	4,000	240	16.7	14		•		•		•		•	
21-4200	CD-5024 SS	39"	17,060	5,000	240	20.8	14		•		•		•		•	
21-4300	CD-6024 SS	61-1/4"	20,472	6,000	240	25.0	21		•		•			•		•
	304 STAINLESS															
21-4990	SL-1612	29.5"	5,461	1,600	120	13.3	10	•		•						
21-4995	SL-1624	29.5"	5,461	1,600	240	6.7	13	•		•	•					
21-5000	SL-2424	42.5"	8,192	2,400	240	10	13	•		•	•					
21-5040	SL-3024	63.5"	10,240	3,000	240	12.5	17	•		•	•					
21-5080	SL-4024	63.5"	13,653	4,000	240	16.7	17	•			•					
*Add "BR" to pa	art number for bronze	finish housing	and "BL" for all	l black Slimline	e Shadow™ h	eater and t	rim (see page 21).									
W-SERIES (3	304 STAINLESS S	STEEL)														
21-1040	W-1512 SS	33"	5,118	1,500	120	12.5	12	•		•		•				
21-1055	W-2024 SS	39"	6,824	2,000	240	8.3	13	•		•	•		•		•	
21-1080	W-2524 SS	39"	8,530	2,500	240	10.4	13	•		•	•		•		•	
21-1100	W-3024 SS	61-1/4"	10,236	3,000	240	12.5	20	•		•	•			•		•
21-1125	W-4024 SS	61-1/4"	13,648	4,000	240	16.7	20	•			•			•		•
WD-SERIES	(304 STAINLESS	STEEL)														
21-2000	WD-3024 SS	33"	10,240	3,000	240	12.5	13		•		•	•				
21-2100	WD-4024 SS	39"	13,648	4,000	240	16.7	14		•		•		•		•	
21-2200	WD-5024 SS	39"	17,060	5,000	240	20.8	14		•		•		•		•	
21-2300	WD-6024 SS	61-1/4"	20,472	6,000	240	25.0	21		•		•			•		•
	· · · ·	<u> </u>	· ·													

CUSTOM CONTROL OPTIONS

SOLID STATE RELAY PANELS

PART NUMBER	MODEL
30-4051	1 Relay Control Panel
30-4052	2 Relay Control Panel
30-4053	3 Relay Control Panel
30-4054	4 Relay Control Panel
30-4055	5 Relay Control Panel
30-4056	6 Relay Control Panel

ANALOG CONTROLLERS

PART NUMBER	MODEL
30-4032	1 Zone Analog Controller
30-4033	2 Zone Analog Controller
30-4034	3 Zone Analog Controller
30-4035	4 Zone Analog Controller
30-4045	1 Zone Analog Controller w/ Digital Timer
30-4046	2 Zone Analog Controller w/ Digital Timer
30-4047	3 Zone Analog Controller w/ Digital Timer
30-4048	4 Zone Analog Controller w/ Digital Timer

HOME MANAGEMENT RELAY PANELS

PART NUMBER	MODEL
30-4061	1 Relay Home Management Panel
30-4062	2 Relay Home Management Panel
30-4063	3 Relay Home Management Panel
30-4064	4 Relay Home Management Panel
30-4065	5 Relay Home Management Panel
30-4066	6 Relay Home Management Panel

UNIVERSAL RELAY PANELS

PART NUMBER	MODEL
30-4071	1 Relay Universal Panel
30-4072	2 Relay Universal Panel
30-4073	3 Relay Universal Panel
30-4074	4 Relay Universal Panel
30-4075	5 Relay Universal Panel
30-4076	6 Relay Universal Panel

Relay Panels requiring more than six relays are also available by special order. Please contact us for details.

VALUE CONTROLS

SIMPLE ON/OFF SWITCHES

14-4400 Single SS Wall Plate w/ Gang Box 14-4405 Dual SS Wall Plate w/ Gang Box 14-4410 Single Flush Mount w/ Weatherproof Cover 14-4415 Dual Flush Mount w/ Weatherproof Cover 14-4420 Single Surface Mount w/ Weatherproof Box	PART NUMBER	MODEL
14-4410 Single Flush Mount w/ Weatherproof Cover 14-4415 Dual Flush Mount w/ Weatherproof Cover 14-4420 Single Surface Mount w/ Weatherproof Box	14-4400	Single SS Wall Plate w/ Gang Box
14-4415 Dual Flush Mount w/ Weatherproof Cover 14-4420 Single Surface Mount w/ Weatherproof Box	14-4405	Dual SS Wall Plate w/ Gang Box
14-4420 Single Surface Mount w/ Weatherproof Box	14-4410	Single Flush Mount w/ Weatherproof Cover
21 1 120 Onigio Gariado Modric III Producto prode 2000	14-4415	Dual Flush Mount w/ Weatherproof Cover
	14-4420	Single Surface Mount w/ Weatherproof Box
14-4425 Dual Surface Mount w/ Weatherproof Box	14-4425	Dual Surface Mount w/ Weatherproof Box

Range 120/277 VAC (20 Amps max per switch)

DUPLEX STACK SWITCHES

PART NUMBER	MODEL
14-4300	Single SS Wall Plate w/ Gang Box
14-4305	Dual SS Wall Plate w/ Gang Box
14-4310	Single Flush Mount w/ Weatherproof Cover
14-4315	Dual Flush Mount w/ Weatherproof Cover
14-4320	Single Surface Mount w/ Weatherproof Box
14-4325	Dual Surface Mount w/ Weatherproof Box

Range 120/277 VAC (20 Amps max per switch)

INF INPUT REGULATORS**

PART NUMBER	MODEL
14-4200	Single SS Wall Plate w/ Gang Box
14-4205	Dual SS Wall Plate w/ Gang Box
14-4210	Single Flush Mount w/ Weatherproof Cover
14-4215	Dual Flush Mount w/ Weatherproof Cover
14-4220	Single Surface Mount w/ Weatherproof Box
14-4225	Dual Surface Mount w/ Weatherproof Box

^{**}Maximum 15 Amps. Also available in 120V.

MOUNTING OPTIONS (FOR C, CD, W, WD-SERIES HEATERS)

FLUSH MOUNT FRAMES

	PART NUMBER	MODEL	FITS
	18-2295	W-33 Flush Mount Frame	33" Heaters
	18-2300	W-39 Flush Mount Frame	39" Heaters
	18-2305	W-61 Flush Mount Frame	61-1/4" Heaters

POLE MOUNTS

PART NUMBER	MODEL	FITS		
22-1250	W-39 Pole Mount	39" Heaters		
22-1255	W-61 Pole Mount	61-1/4" Heaters		



American craftsmanship meets the best Three-Year Warranty in the industry.

As a pioneer and leader in our field for more than 50 years, we understand the importance of quality. This is why every Infratech product is backed by decades of industry-leading American craftsmanship, and supported with excellent customer service and the most extensive warranty in our industry – the Infratech Three-Year Warranty. All Infratech products are proudly made in the USA.

Need assistance? We can walk you through the process of selecting the Infratech heating system that's right for you. To learn more, or find a distributor near you, please contact us.

www.infratech-usa.com sales@infratech-usa.com 800.421.9455

FIND OUT MORE ABOUT THE SOLUTION THAT'S RIGHT FOR YOU.











